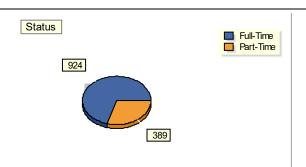
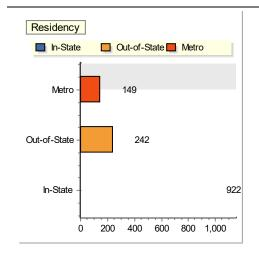


Student Profile Analysis

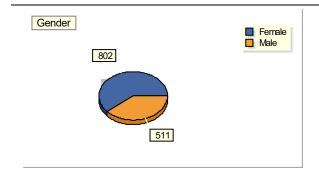
COLLEGE WIDE SUMMARY Fall Term 2024 Census



Status	Head	Percent	FTE	Percent	Avg Age
Full-Time	924	70.37%	897.67	84.18%	22
Part-Time	389	29.63%	168.73	15.80%	24
TOTAL	1313	100.0%	1066.4	100.0%	22



Residency	<u>Head</u>	Percent	FTE	Percent	Avg Age
In-State	922	70.22%	695.60	65.23%	23
Out-of-State	242	18.43%	237.53	22.27%	20
Metro	149	11.35%	133.27	12.50%	21
TOTAL	1313	100.0%	1066.4	100.0%	22



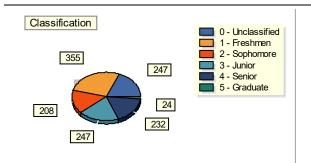
<u>Gender</u>	<u>Head</u>	Percent	FTE	Percent	Avg Age
Female	802	61.08%	633.47	59.40%	23
Male	511	38.92%	432.93	40.60%	21
TOTAL	1313	100.0%	1066 4	100.0%	22

Page 1 Date Printed: 1/28/2025

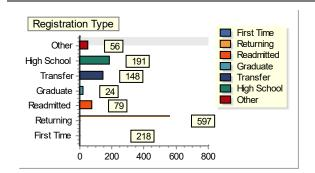


Student Profile Analysis

COLLEGE WIDE SUMMARY
Fall Term 2024 Census



Classification	Head	Percent	FTE	Percent	Avg Age
0 - Unclassified	247	18.81%	106.07	9.95%	20
1 - Freshmen	355	27.04%	330.20	30.96%	20
2 - Sophomore	208	15.84%	186.00	17.44%	22
3 - Junior	247	18.81%	230.47	21.61%	23
4 - Senior	232	17.67%	198.27	18.59%	27
5 - Graduate	24	1.83%	15.40	1.44%	32
TOTAL	1313	100.0%	1066.4	100.0%	22



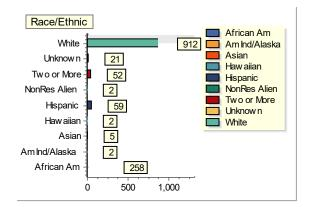
Registration Type	<u>Head</u>	Percent	FTE	Percent	Avg Age
First Time	218	16.60%	207.87	19.49%	18
Returning	597	45.47%	547.87	51.38%	23
Readmitted	79	6.02%	59.20	5.55%	29
Graduate	24	1.83%	15.40	1.44%	32
Transfer	148	11.27%	130.00	12.19%	23
High School	191	14.55%	84.13	7.89%	16
Other	56	4.27%	21.93	2.06%	34
TOTAL	1313	100.0%	1066.4	100.0%	22

Page 2 Date Printed: 1/28/2025



Student Profile Analysis

COLLEGE WIDE SUMMARY Fall Term 2024 Census



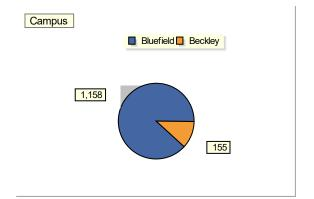
Race/Ethnic	Head	Percent	FTE	Percent	Avg Age
African Am	258	19.65%	237.00	22.22%	21
Am Ind/Alaska	2	0.15%	1.27	0.12%	20
Asian	5	0.38%	5.07	0.48%	22
Haw aiian	2	0.15%	2.07	0.19%	22
Hispanic	59	4.49%	56.07	5.26%	21
NonRes Alien	2	0.15%	2.00	0.19%	25
Tw o or More	52	3.96%	48.33	4.53%	21
Unknow n	21	1.60%	13.80	1.29%	23
White	912	69.46%	700.80	65.72%	23

TOTAL 1313 100.0% 1066.4 100.0% 22

Page 3 Date Printed: 1/28/2025



Fall Term 2024 Census



Campus	<u>Head</u>	Percent	FTE	Percent	Avg Age
Bluefield Beckley	1158 155	88.19% 11.81%			22 23
TOTAL	1313	100.0%	1066.4	100.0%	22

Areas of Study

ASSOCIATE

School of Engr Tech & Com Major	Head Count	College %	FTE	FTE %	Avg Age
Electrical Engineering Tech		0.8%	10.0	0.9%	21
Mechanical Engineering Tech	2	0.2%	2.0	0.2%	18
Electrical Engineering Tech	1	0.1%	.5	0.0%	40
Civil Engineering Technology	1	0.1%	.5	0.0%	19
TOTAL	15	1.1%	12.9	1.2%	21
School of Nursing & Allied H	<u>le alth</u>				
Major	Head Count	College %	FTE	FTE %	Avg Age
Nursing	116	8.8%	101.1	9.5%	23
Pre-Nursing (2 year)	91	6.9%	76.2	7.1%	22
Pre-Radiologic Tech	50	3.8%	44.4	4.2%	21
Radiologic Technology	30	2.3%	23.1	2.2%	20
Nursing-LPN	17	1.3%	15.1	1.4%	31
Nursing-BSN	2	0.2%	1.0	0.1%	35
TOTAL	306	23.3%	260.9	24.5%	23

Page 4 Date Printed: 1/28/2025



BACHELORS

School of Arts & Sciences					
Major	Head Count	College %	FTE	FTE %	Avg Age
Criminal Justice Adm	61	4.6%	57.9	5.4%	21
Social Science	55	4.2%	53.7	5.0%	24
Applied Science (4 year)	40	3.0%	39.3	3.7%	22
Regents Bachelor of Arts	35	2.7%	27.0	2.5%	37
Humanities	14	1.1%	15.2	1.4%	23
Alternative Teacher Cert.	10	0.8%	3.0	0.3%	39
TOTAL	215	16.4%	196.1	18.4%	24
School of Business					
Major	Head Count	College %	FTE	FTE %	Avg Age
Management	86	6.5%	82.0	7.7%	21
Marketing	30	2.3%	28.9	2.7%	20
Sports Management	26	2.0%	25.5	2.4%	20
Accounting	24	1.8%	24.1	2.3%	21
Health Services Management	14	1.1%	12.3	1.2%	23
Entrepreneurship	11	0.8%	10.1	0.9%	21
Business Administration	2	0.2%	1.7	0.2%	22
TOTAL	193	14.7%	184.6	17.3%	21
School of Education					
Major	Head Count	College %	FTE	FTE %	Avg Age
Pre-Early/Middle Education	30	2.3%	27.9	2.6%	22
Early/Middle (Admitted)	20	1.5%	20.1	1.9%	25
Teacher Recertification	18	1.4%	5.8	0.5%	40
Pre-Elementary Educ (K-6)	12	0.9%	10.4	1.0%	19
Elementary Educ(K-6)(Admitted)	7	0.5%	6.4	0.6%	21
TOTAL	87	6.6%	70.7	6.6%	24
School of Engr Tech & Comp					
Major	Head Count	College %	FTE	FTE %	Avg Age
Mechanical Engineering Tech	39	3.0%	37.1	3.5%	20
Computer Science	36	2.7%	36.5	3.4%	22
Civil Engineering Technology	34	2.6%	34.4	3.2%	21
Electrical Engineering Tech	23	1.8%	21.9	2.1%	24
Mining Engineering Technology	8	0.6%	6.1	0.6%	20
Engineering Management	2	0.2%	1.4	0.1%	25
Computer Science	2	0.2%	1.9	0.2%	19
Electrical Engineering Tech	1	0.1%	.5	0.0%	45
Electrical Engineering Tech	1	0.1%	1.1	0.1%	21
Civil Engineering Technology	1	0.1%	.8	0.1%	20
Mechanical Engineering Tech Mining Engineering Technology	1 1	0.1% 0.1%	1.1 1.1	0.1% 0.1%	19 18
TOTAL	149	11.3%	144.0	13.5%	21
School of Nursing & Allied He					
Major	Head Count	College %	FTE	FTE %	Avg Age
Nursing-BSN	51	3.9%	35.9	3.4%	25
Imaging Science	45	3.4%	40.1	3.8%	22

Page 5 Date Printed: 1/28/2025



Student Profile Analysis COLLEGE WIDE SUMMARY

Fall Term 2024 Census

TOTAL	96	7.3%	75.9	7.1%	23
BACHELORS TOTAL	777	59.2%	693.1	65.0%	23
Undeclared Degree Objective Major	Head Count	College %	FTE	FTE %	Avg Age
Undeclared Degree Objective	29	2.2%	14.1	1.3%	30
DEGREE TOTAL	1313	100.0%	1066.4	100.0%	22

Page 6 Date Printed: 1/28/2025



Student Profile Analysis COLLEGE WIDE SUMMARY

Fall Term 2024 Census

Contributing HS	Head Count
HS with 2 or less	328
Princeton Senior High	138
Bluefield High School	113
Mount View High School	85
PikeView High School	69
River View High School	68
Graham High School	53
International High School	41
Woodrow Wilson High	33
GED	30
James Monroe High School	29
Montcalm High School	23
Shady Spring High School	23
Independence High School	21
Oak Hill HS	20
Home Schooled	19
Summers County High	19
Wyoming East	17
Westside High School	13
Tazew ell High School	12
Liberty HS Glen Daniel	11
Greenbrier East HS	10
Bland High School	9
Fayetteville HS	7
Midland Trail High School	7
Nicholas County HS	7
Out-of-state schools	7
Penn Foster	7
Giles High School	6
Meadow Bridge HS	6
Narrow s High School	6
laeger HS	5
Pulaski County High School	5
Richlands High School	5
Richw ood HS	5
George Wythe High School	4
Greater Beckley Christian	4
Grundy High School	4
Hurricane HS	4
Mercer Christian Academy	4
Greenbrier West HS	3
Jefferson HS	3
William T Dw yer High	3
<i>.</i>	

1,313

TOTAL

Page 7 Date Printed: 1/28/2025